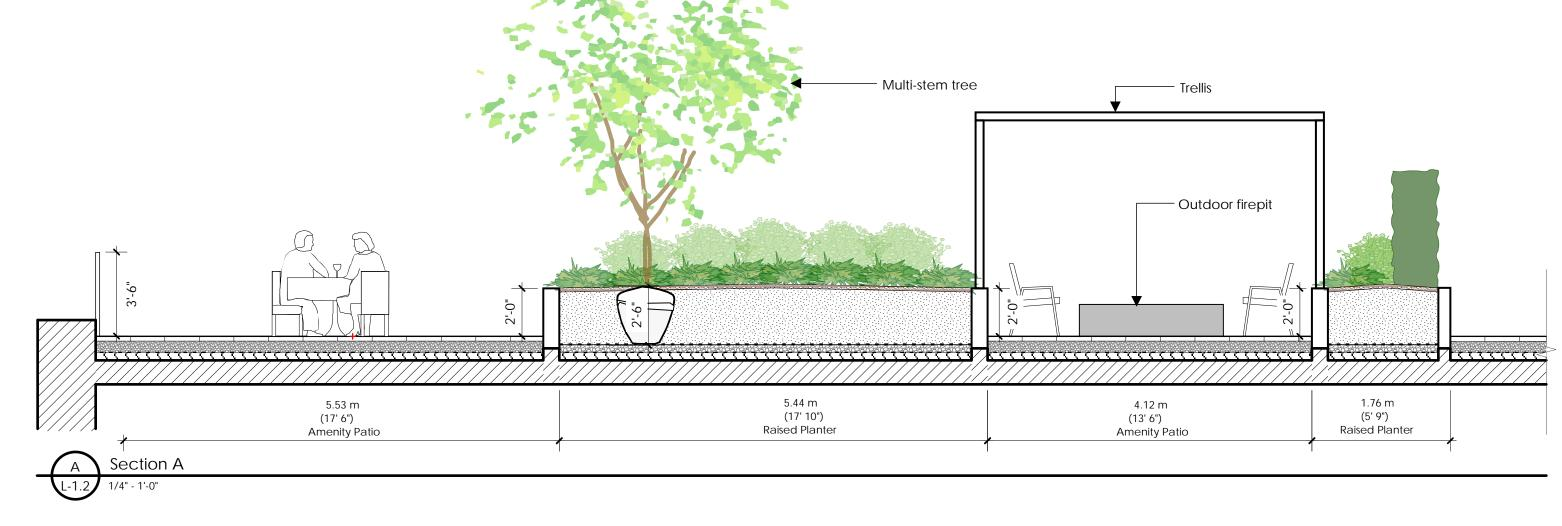
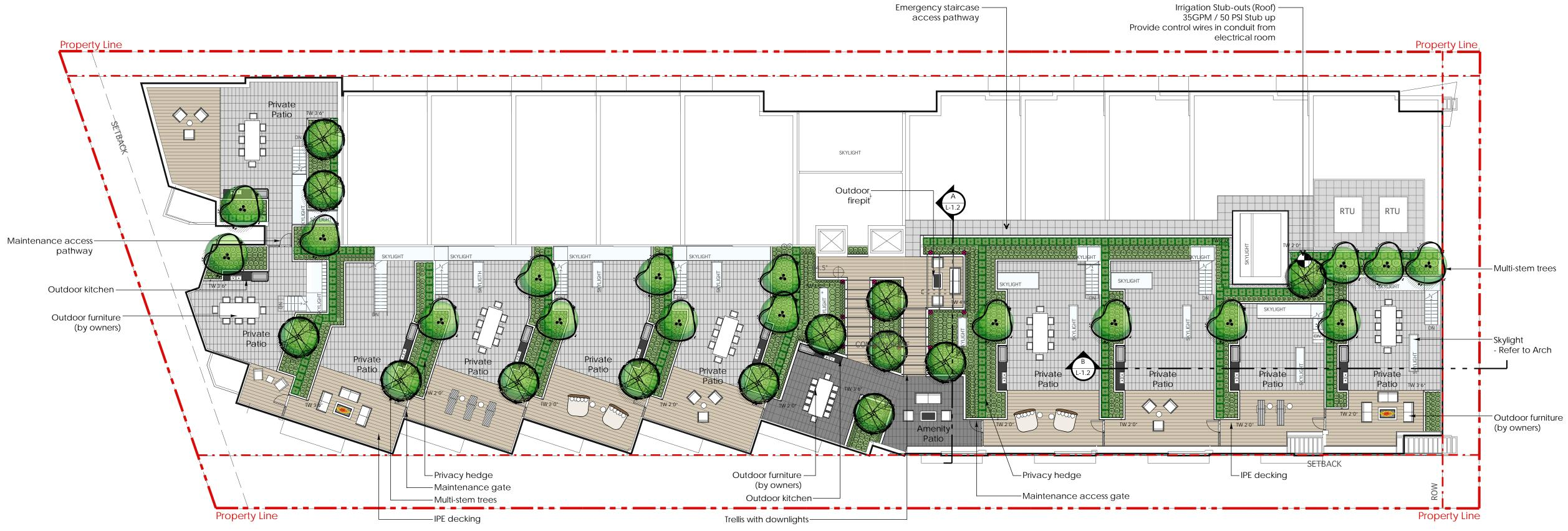
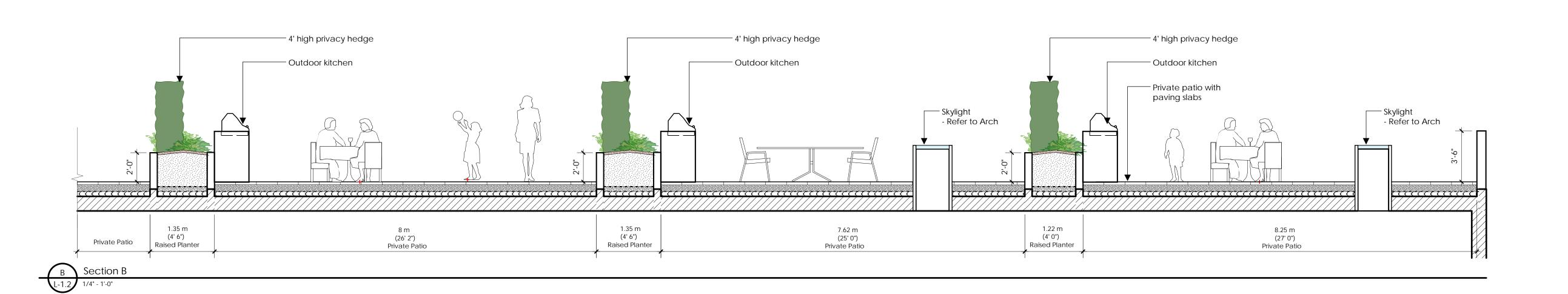




Outdoor kitchen at Private Patio







North

 02
 28.05.2021
 DP Re-Submission

 01
 30.11.2020
 Issued for DP

 no.:
 date:
 item:

 Revisions:
 Item



Project:

DUNDARAVE

2452-2490 Marine Drive West Vancouver

Drawn by: RO'C

Checked by: PK

Date: 28 May 2021

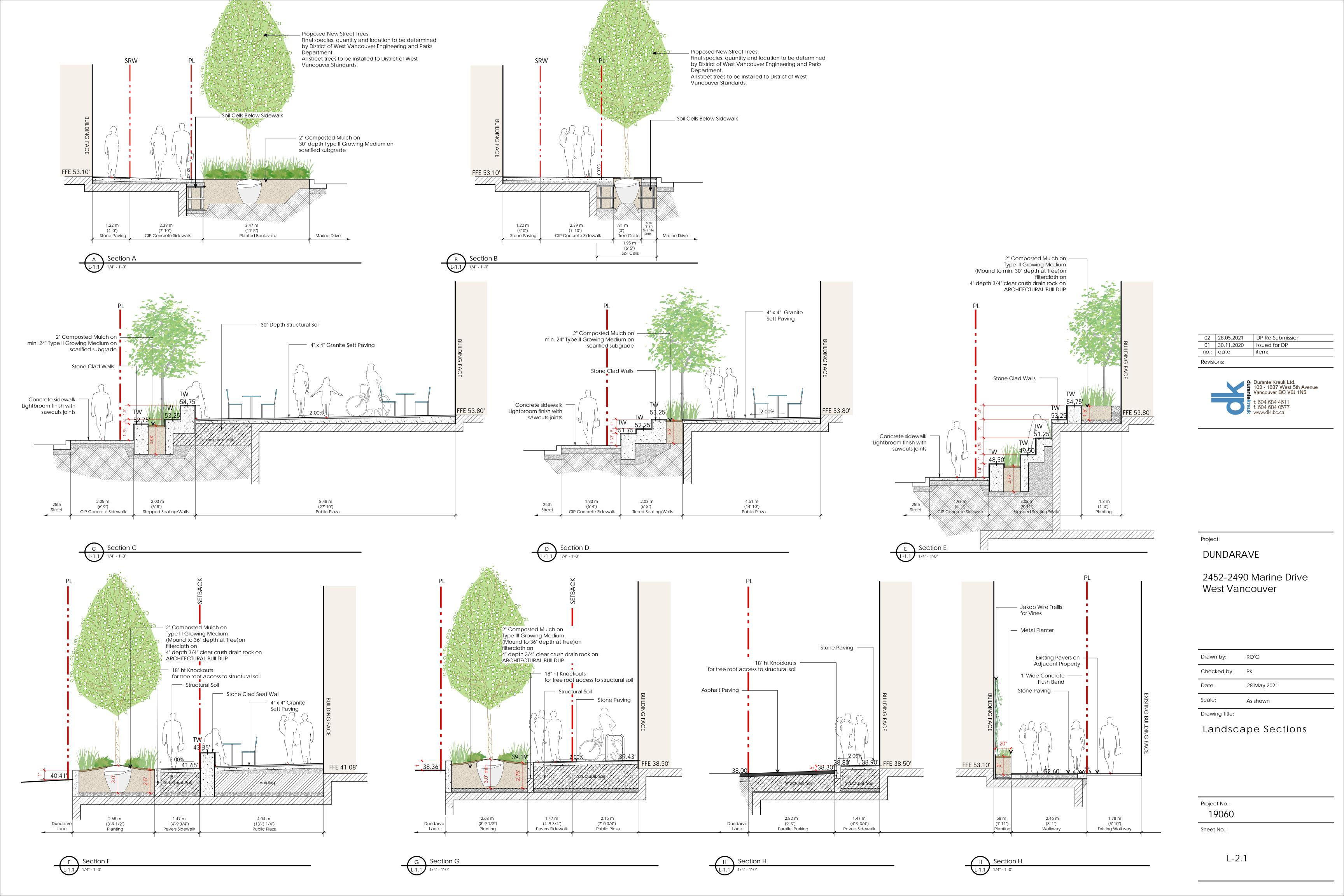
Scale: 16" = 1'

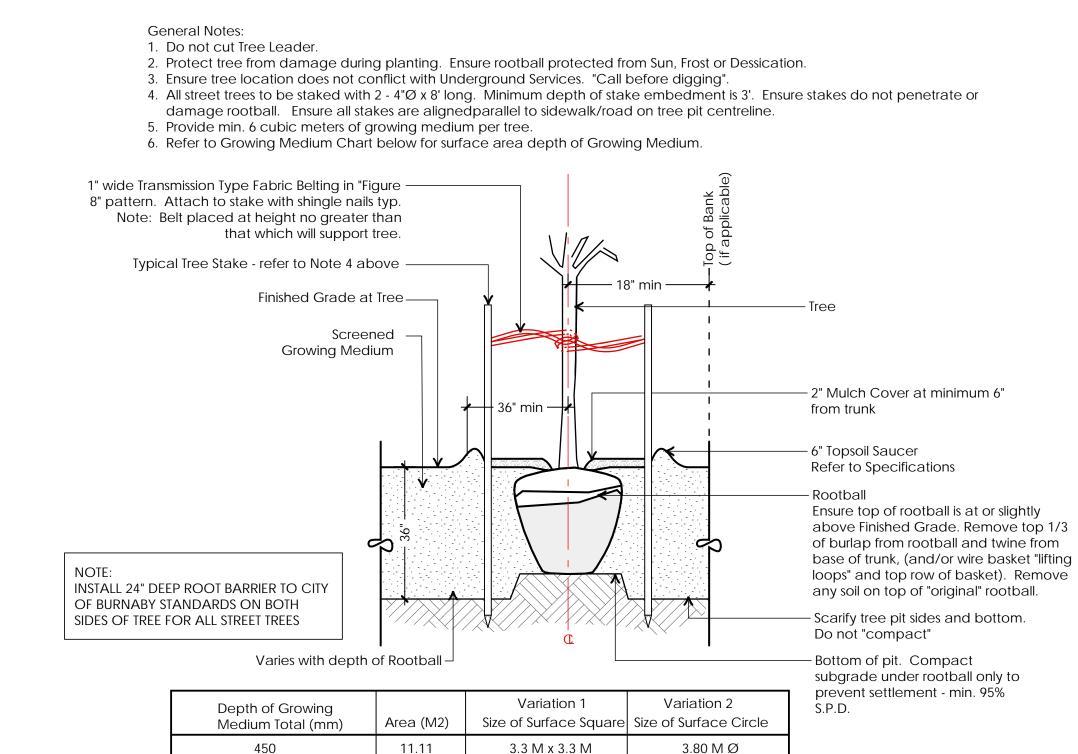
Drawing Title:

Landscape Roof Plan

Project No.: 19060

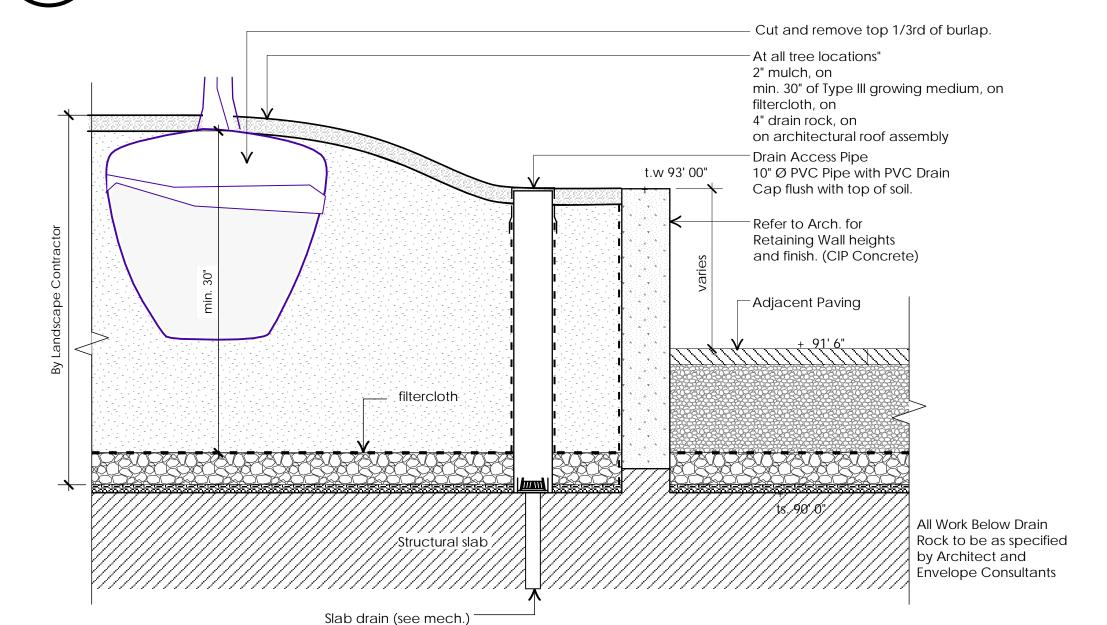
Sheet No.:





Depth of Growing Medium Total (mm)	Area (M2)	Variation 1 Size of Surface Square	Variation 2 Size of Surface Circle
450	11.11	3.3 M x 3.3 M	3.80 M Ø
600	8.33	2.9 M x 2.9 M	3.25 M Ø
750	6.67	2.6 M x 2.6 M	2.90 M Ø

Typical Deciduous Tree Planting on Grade



Tree Planting on slab

Scale: 1" = 1'-0"

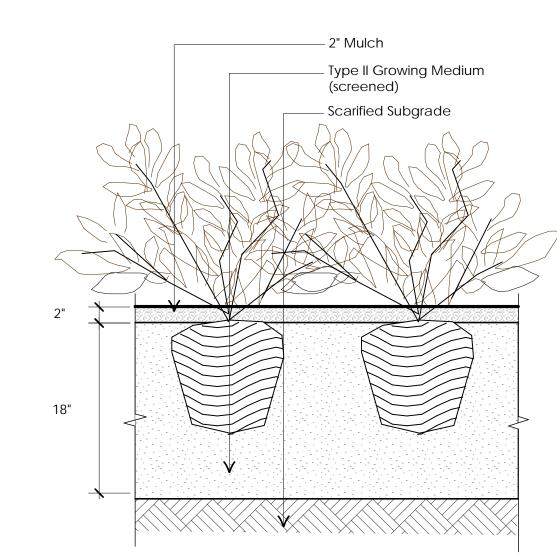
Note: Provide Mock up of paver installation at Greenway, Lobby Entrys, Private patio (select one private patio as representative sample), for review and approval by Landscape Architect

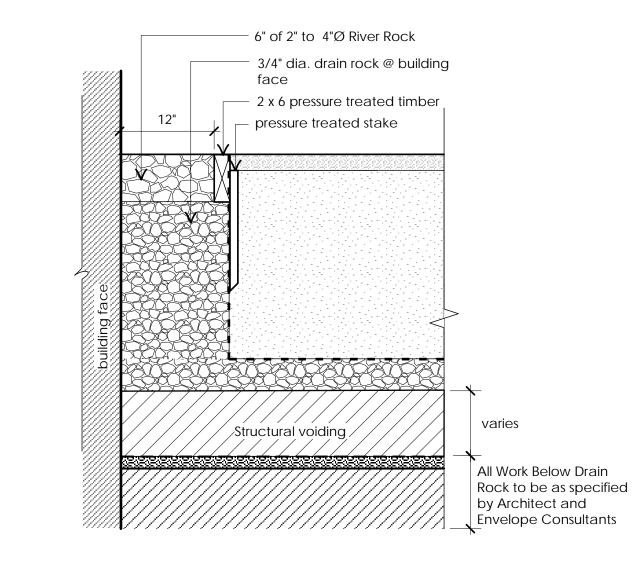
Cut all Pavers as required to maintain pattern/layout as shown on Layout Plans. All pavers to be cut with Concrete Stone Saw, no guillotine cuts will be allowed. Pavers laid directly on rigid insulation will be rejected.

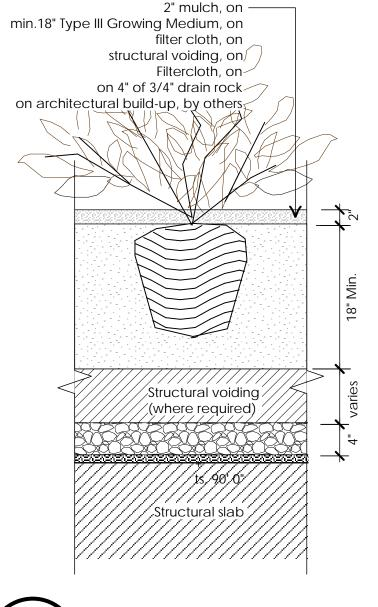
 Pavers (refer to legend and specifications), on 5mm thick Romex Adhesion Elutriant, on 1.5" Romex Trass Bed (frost resistant drainage mortar), on 6" of 3/4" minus road base compacted to 95% MPD on Compacted subgrade Romex Jointing Mortar (Joint at 1/4" wide and to the depth of the paver)

Pedestrian pavers on Grade @ Building Entrances

Scale: 1" = 1'-0"



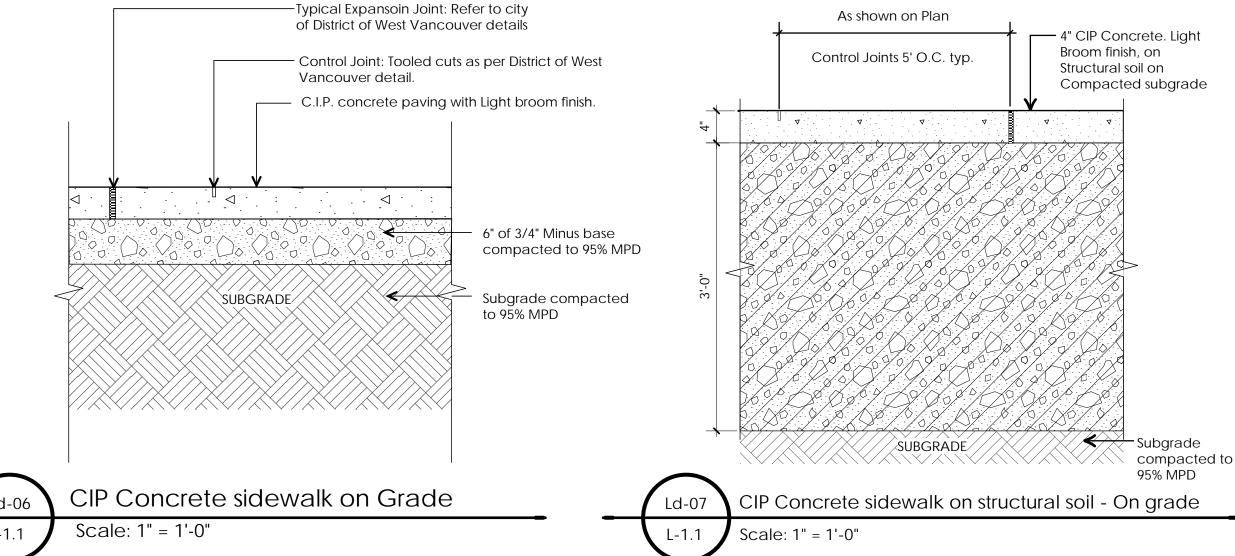


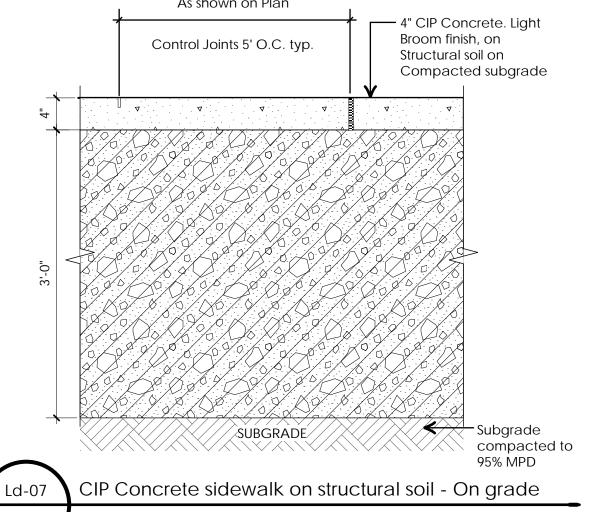


Typical Shrub Planting on Grade Ld-3 L-1.1

Gravel Drip Strip at Building Face Scale: 1" = 1'-0"

Shrub planting on slab Ld-4 Scale: 1" = 1'-0"





guillotine cuts will be allowed. Pavers laid directly on rigid insulation will be rejected. Pavers (refer to legend and specifications) on min. 4" birds eye gravel, on filter cloth, on on structural voiding, on filter cloth, on 4" drain rock, on on architectural roof assembly Note: Pavers to be flush with adjacent surfaces

Provide Mock up of paver installation at Private patio (select one private patio as representative sample), for review and approval by

Cut all Pavers as required to maintain pattern/layout as shown on Layout Plans. All pavers to be cut with Concrete Stone Saw, no

All Work Below Drain Rock to be as specified by Architect and Envelope Consultants Paving at Roof Level

Pavers on Pavers on slab condition grade condition 2" pavers, on 1" of sand bedding, on 6" of 3/4" minus road base compacted to 95% MPD on Compacted subgrade Min. 6' on either Min. 6' on either side of slab edge side of slab edge Geogrid matt to run entire of transition between 'on-slab' and 'on-grade' vehicular paver www.www.www. edge - Min. 6' on either side of architectural slab edge Geogrid type: Tensar Biaxial BX geogrid

Pavers on Slab & Grade transition (w/ geogrid)

02 | 28.05.2021 | DP Re-Submission 01 30.11.2020 Issued for DP no.: date: item: Revisions:



Project:

DUNDARAVE

2452-2490 Marine Drive West Vancouver

Drawn by: Checked by: PK 28 May 2021 Scale: As shown

Drawing Title:

Landscape Sections

Project No.: 19060 Sheet No.:

L-3.1

Scale: 1" = 1'-0"

Note:

Landscape Architect

Scale: 1" = 1'-0"

